Duraflect® copper-free mirror

Our patented process is a quantum leap in mirror manufacturing. Contractors Wardrobe® is the first in the United States to exclusively manufacture copper-free mirror.



Picture of Contractors Wardrobe®'s Klöpper Mirror Conveyor — located in Sacramento, California. The efficiencies of the line along with the "Copper-Free" chemical solution are environmentally friendly and improve the quality and life of the mirror.

Duraflect® copper-free mirror is:

- Warrantied right up to the ocean for a period of 5 years
- · Not affected by high humidity locations, such as bathrooms
- Proven superior to conventional mirror in all accelerated tests
- 2 to 5 times better than conventional copper mirror
- Shown to dramatically reduce the appearance of black edge
- · Highly resistant to atmospheric degradation
- Installer friendly, offering the glazier a vast range of silicone bearing adhesives
- Highly resistant to ammonia, found in many types of cleaners



Crystal Clear™



ray



Bronze



Mystique™

Note: Decorative mirror inserts have 400lb category II safety backing. Printed colors shown are for representation only.



The Cw® story

Contractors Wardrobe® was founded in 1972 and began designing and manufacturing its own products in 1976. Since then, Cw® has continued to expand its product lines and develop some of the finest home improvement products found anywhere in the world.

Today, worldwide operations and state-of-the-art, vertically integrated manufacturing facilities are controlled from its 258,000 square foot corporate headquarters located in the Santa Clarita Valley, just north of Los Angeles, California.

Additional facilities and showrooms located in Sacramento, California; Las Vegas, Nevada; Tempe, Arizona and Pompano Beach, Florida; in total over 500,000 square feet, as well as a broad distribution throughout the United States, keeps us poised to serve and supply the residential, commercial and hospitality industries with equal ease and service.





Cw® Corporate Office

26121 Avenue Hall, Valencia, CA 91355 Phone: 661.257.1177

Correspondence to:

P.O. Box 800790, Santa Clarita, CA 91380

Customer Service/Showroom:

26150 Technology Drive, Valencia, CA 91355

Other Locations:

Cw® Las Vegas

4190 West Teco Avenue Las Vegas, NV 89118

Cw® Tempe

655 West Elliot Road, Suite 101 Tempe, AZ 85284

Cw[®] Sacramento

8460 Rovana Circle Sacramento, CA 95828

Cw® Pompano Beach

1780 N.W. 15th Avenue, Suite 420 Pompano Beach, FL 33069



◆◆◆ Asprey® pictured in a Bronze finish with Clear Duraflect ®copper-free mirror



Shower Enclosures • Duratuf® Tempered Safety Glass
Painted Glass • CwShield™ Protective Coating
Room Partitions and Loft Dividers • Cabinet Doors
Duraflect® Copper-Free Mirror
Wardrobe Doors • Vanity Mirrors

















Contractors Wardrobe®, 26121 Avenue Hall, Valencia, CA 91355 P. 661.257.1177 | F. 661.257.4907 | CwDoors.com

PRIN-1010-0819

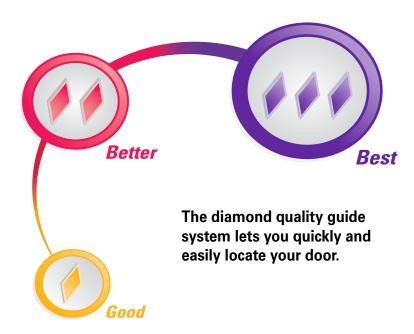




Closet Doors

Cw[®] diamond quality guide

No matter what your style or budget, there's a Cw® wardrobe door to fit.



Just follow the diamond quality guide:

Diamond / GOOD

The most cost-conscious buyer need not sacrifice quality nor long lasting beauty. All 1 Diamond ◆ Cw[®] wardrobe doors begin with only the finest quality materials and workmanship. We're certain that you will find our "Good" doors a step above the rest.

See and feel the difference. More styles, more features to choose from with 2 Diamond . The jewel-like sparkle of beveling... graceful sliding doors or space-conscious bifolds... adding style and elegance to a room gets even easier!

♦ ♦ ♦ Diamond / BEST

Using trend-setting designs, when you see 3 Diamond ♦♦♦ you're getting the very best that money can buy. From Ultraglide® felt-lined top channels to easy-glide heavy-duty hardware... and deep-cut custom beveling, to the richness and warmth of hand-finished solid oak and clear maple... Cw®'s best is unsurpassed.

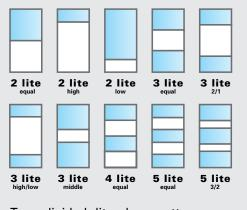
> Look inside for more ideas and visit our website:

CwDoors.com

True divided lite

Panel configurations





True divided lite door patterns are an essential element for adding a defining characteristic to a wide range of styles. From elegant, old-world to arts and crafts and even the most minimalist, modern designs, true divided lite offers a multitude of panel configurations separated by our H-bar.



White finish with Snow White back painted glass

Wood grain panel inserts







Black Mahogany





Cherry



Espresso Fir



Walnut



Wheat Oak

Printed colors shown are for representation only.

Clear finish with Walnut wood grain

tempered safety glass

panel inserts and Mystique™ Duratuf®

Wardrobe door selection and availability chart



"Standard" included

True divided lite configuration

Cw® FEATURES and BENEFITS

Aluminum hardware	•	•	•	•	•	•	•	•	•	•	•	•	•	•	•		•		*		•	•			•		*		
Bottom rolled with jump-proof track	•	•	•	•	•	•	•	•	•	•	•		•	•		•	•	•		•	•	•	*	•	*	*	*	*	
Color coordinated glazing vinyl	•	•	•	•		•				•	•	•					•								•		•		
Color matched authentic mirror handle				•									•	•	•		•	•	•										
Custom sizes		•	•	•	•	•	•	•	•	•	•	•	•	•	•	•	•	•	•	•	•	•	•		•	•	*	*	
Heavy-duty commercial quality frame	•	•	•	•	•	•	•	•	•	•	•	•	•												*		*		
Dual race 1 1/2" ball bearing wheels		•	•	•	•	•	•	•	•	•	•		•	•		•	•	•		•	•	•	•		•	•		*	
Duraflect® copper-free mirror	•	•		•	•		•	•	•				•	•	•	•	•	•	•	•	•		*		*	*		*	
Mitered (picture frame) corners	•			•	•		•	•	•			•	•			•	•			•			•						
Mystique™ Duratuf® tempered safety glass			•								•	•																	
Pre-attached matching fascia conceals top channel A					•		•	•	•							•				*			•						
Ultraglide® 2 1/4" deep top channel			•		•	•	•	•	•	•	•		•	•															
4mm (5/32") mirror thickness					•		•	•	•				•																
6mm (1/4") mirror thickness																													
O "Option" available S "Standard" included														5	IZES														
Maximum individual panel (door) width	60"	60"	60"	60"	60"	60"	60"	60"	60"	60"	60"	60"	60"	48"	18"	48"	60"	48"	18"	48"	48"	48"	48"	36"	60"	48"	48"	48"	48"
Maximum opening height	120"	120"	120"	120"	96"	120"	99"	99"	99"	120"	120"	120"	120"	120"	99"	99"	120"	96"	96"	99"	99"	99"	96"	96"	99"	99"	96"	99"	96"
Maximum single piece track and channel lengths A, D	288"	288"	288"	288"	288"	288"	288"	288"	288"	288"	288"	288"	288"	288"	72"	192"	288"	192"	72"	192"	288"	288"	192"	192"	288"	192"	288"	192"	192"
Mirror 1/2" beveled															0			0	0										
Mirror 1" beveled	0	0		0	S		0	0	0				0	0	0	0				0									
Mirror 1 1/2" beveled	0			0			0	0	0																				
O "Option" available S "Standard" included														FI	VISH	ES													
Bright Clear anodized aluminum	0	0		0		0				0	0	0	0	0	0		0								0		0		
Bright Gold anodized aluminum	0	0		0		0				0	0		0	0	0		0								0		0		
Bronze anodized aluminum	0	0	0	0		0				0	0	0		0	0		0								0		0		
Brushed Nickel anodized aluminum	0	0		0		0				0	0	0	0	0	0		0								0		0		
Satin Clear anodized aluminum	0	0	0	0		0				0	0	0	0	0	0		0								0		0		
Satin Gold anodized aluminum	0	0		0		0				0	0			0	0		0								0		0		
White (High-gloss) anodized aluminum		0	0			0				0	0			0	0		0								0		0		
Clear Acrylic Sealer ^B							0	0	0							0				0			0						
Dark Cherry Stain ^B					0																								
Dark Stain ^B							0		0							0				0			0						
Espresso Paint ⁸																					0	0							
Light Stain ^B							0		0							0				0			0						
Medium Stain ^B							0		0							0				0			0						
Red Mahogany Stain ^B							0		0							0				0			0						
Unfinished ^{B, C}							0	0	0							0				0			0						
White (Gloss) Paint ^B					0																0	0							
Whitewash Stain ^B							0		0							0				0			0						
Aztec Gold painted steel																		0	0					0		0			0
Champagne Gold painted steel																								0		0			0
Gloss White painted steel																		0	0					0		0		S	0
Silver Nickel painted steel																		-						0		0			0
O "Option" available S "Standard" included													Си	⁄® E>	EXCLUSIVES														
Aromatic cedar backing				S			0	0	0																				
Beveled mirror fascia ^D	0	0		0									0	0				0							0	0		0	
Beveled mirror panels	0	0		0	S		0	0	0				0	0	0	0		0	0	0									
Decorative mirror inserts	0	0	0	0			0	0	0		0	0	0	0	0	0	0	0	0	0	0		0		0	0		0	
Decorative painted glass inserts	0	0	0	0			0	0	0		0	0	0	0	0	0	0	0	0	0	0	s	0		0	0		0	
Decorative wood grain panel inserts	0	0	0				0	0	0		0	0				0	0			0	0		0		0	0		0	
Duratuf® tempered safety glass			0								0	0																	
Edge guard (frameless)														S	S			S	S										
Extra strong hollow side rail	s	s	s	s		s				s	s	s	S												s		s		
Chrome or Gold mylar accent																				S									
Polished mirror fascia D	0	0		0									0	0			0	0			0				0	0		0	
Polished mirror panels														S	S			S	S										
Translucent laminated safety glass			0								0	0																	
True divided lite configuration		_	0			c				c	0	0									0	0							

A Single piece oak/maple fascia supplied up to 144"

Ultraglide® triple track and channel up to 288"

Specifications subject to change without notice.

B Since wood is a natural product, the texture, grain and color will affect finish. It is impossible to guarantee an exact match between wood pieces.

C Unfinished oak or maple not quaranteed against warpage D Single piece mirror fascia supplied up to 120"

GOOD

Quality at an economical price

You will never sacrifice quality or value with any Cw[®] 1 Diamond ◆ door. All of these features add up to quality products at a truly affordable price. Choose from the following models:

- California Oak™
- Colonial™
- Pacifica[®]
- Pacifica® Plus
- Savoy™
- Tudor®
- Tundra[™]



Savoy™ pictured in a Gloss White finish



Pacifica® pictured in a Satin Clear finish



Colonial[™] pictured in a Gloss White finish with raised 6 panel White hardboard



Exceptional value

Cw[®] 2 Diamond ◆◆ doors offer a wider variety of styles and features. Lovely oak, aluminum and steel frames come in several popular finishes and styles. Our aluminum doors are made of heavy duty extruded aluminum which is carefully polished (A-1 buffed) on all exterior surfaces for a brilliant, smooth finish and anodized for superb, long-lasting color.

Cw® oak doors are hand sanded and stained and come in a range of wonderful wood tones... from the more traditional Medium and Dark Stains to the Whitewash and Clear Acrylic Sealer.

Our popular frameless Brittany® Bi-Pass is available with beautiful 1/2" bevel along vertical edges and beveled mirror fascia for that crowning touch! The space-saving Brittany® Bi-Fold makes the most of small closet openings and limited space. Choose from the following models:

- Aristocrat[™]
- Aristocrat[™] Vanity Flair
- Aurora[™]
- Aurora[™] Plus
- Aurora[™] Plus Walk-In
- Brittany[®]

- Brittany[®] Bi-Fold Golden Oak™
- Golden Oak[™] Vanity Flair
- Serenity[™]
- Tranquility[™]



Brittany® pictured in a White finish with matching mirror fascia



Tranquility[™] 5 lite equal pictured in an Espresso finish



Aurora™ pictured in a Bright Clear finish



Top-of-the-line in style and value


Peerless perfection... Cw®'s 3 Diamond ◆◆◆ doors are your assurance of buying only the best! Every 3 Diamond ◆◆◆ sliding door features our exclusive Ultraglide® felt lined top channel, dual race ball bearing wheels and jump-proof tracks for velvety smooth operation. Selected models are standard with 1/4"(6mm) thick mirror for exceptional strength. Richly stained, hand finished oak and clear maple doors feature an extra application of Clear Acrylic Sealer.

Cw®'s Royal Oak® and Royal Maple™ doors are the height of interior door elegance with full 2 1/2" wide solid hardwood frames and elegant insert handles. An exquisite 1" bevel along all mirror edges is optional and pre-attached matching fascia standard.

The incredible frameless sliding and bi-fold doors incorporate state-of-the-art frame technology with minimal frame profile. Choose from the following models:

- Asprey[®]
- Concord[™]
- Concord[™] Plus
- Eclipse®
- Fantasy IV[®]
- Majestic[™]
- Matrix[™]
- Oak Fantasy[®]
- Vanity Flair Oak Fantasy[®] Walk-In Vanity Flair
- Royal Maple™
- Royal Oak[®] Sequoia[®]
- Silhouette®
 - Sky®
- Oak Fantasy[®] Style Lite[®] Style Lite[®]
 - Style Lite® Walk-In
 - Trim Line®
 - Trim Line® Bi-Fold
 - Trim Line[®] 3-Way Vanity


On the cover: ◆◆◆ Eclipse® pictured in a Satin Clear finish with Mystique[™] Duratuf[®] tempered safety glass



Picture of Sky® wall mounted application in a Satin Clear finish with Mystique[™] Duratuf[®] tempered safety glass



Trim Line ® Bi-Fold pictured in a Bright Clear finish with 1" bevel on



Trim Line® 3-Way Vanity pictured in a Bright Clear finish



Trim Line® pictured in a Bronze finish with 1" bevel on vertical edges



Oak Fantasy® Vanity Flair pictured in a Dark Stain finish



Silhouette® 5 lite equal pictured in a Bronze finish



Style Lite® Walk-In pictured in a Brushed Nickel finish